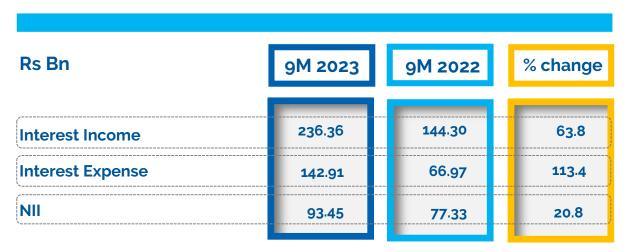


Investor Update

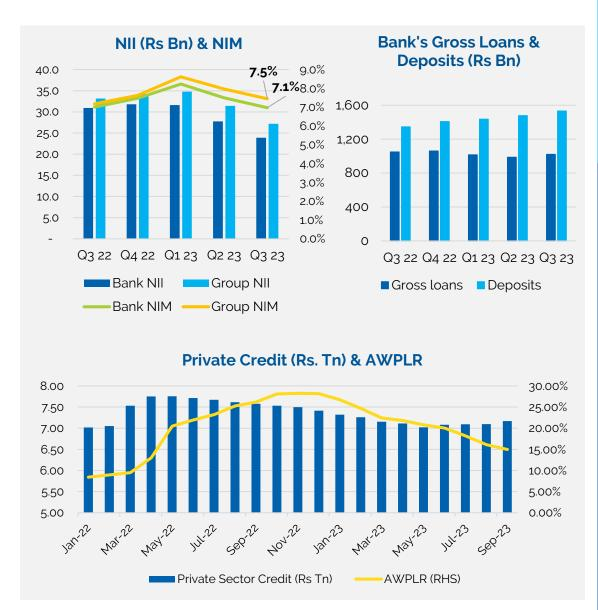
22nd November 2023

Financial Highlights 9M 2023

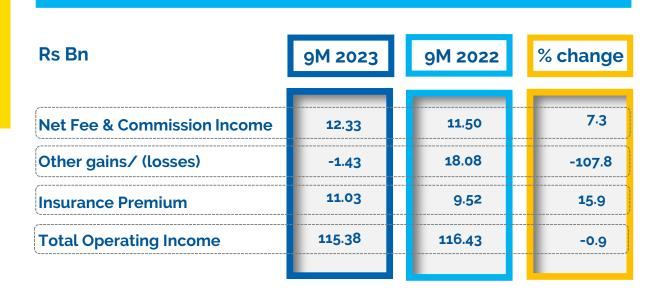
Fund Based Income



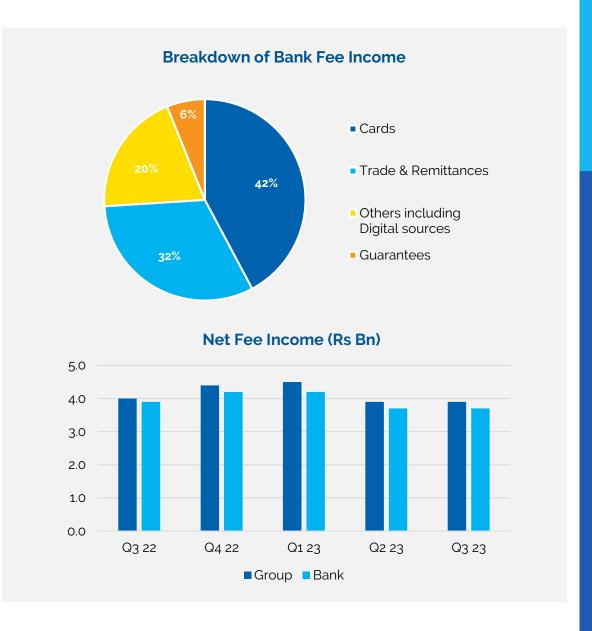
- AWPLR reduced by 12 percentage points in the first nine months of 2023, signaling the relaxion of monetary policy. Nevertheless the average AWPLR during the first 9 months of 2023 remained higher compared to the previous year.
- The Bank's deposit base grew by 8.8% YTD and surpassed the Rs 1.5 Tn mark for the first time. This growth is further underscored by the fact that the Bank has added Rs 500 Bn to its deposit base during the last nine quarters.
- The Bank's Gross loan book has contracted by 3.9% in 9M 2023. However, during Q3 2023 gross loans grew by 3.4% (by Rs 34Bn)



Non-Fund Based Income



- Fee income from Cards, Trade and Digital Channels resulted in a 7.3% YoY growth in Net Fee income.
- The Bank recorded a net exchange loss during 9M 2023, which is a significant drop compared to the net exchange gain recorded during the corresponding period in 2022. This loss was due to a 12% appreciation of LKR against USD.



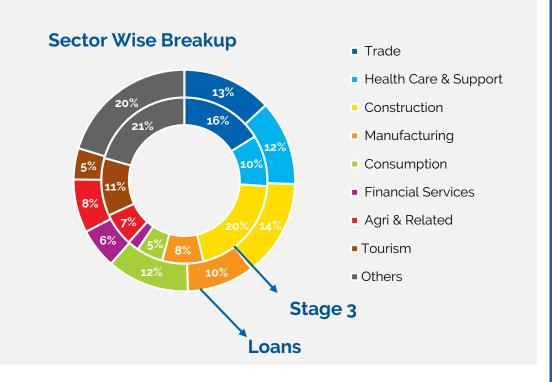
Impairment and Asset Quality




- The Bank maintained a net stage 3 ratio and stage 3 coverage ratio of 4.90% and 50.74% respectively, still holding one of the best positions in the industry.
- At Bank level, HNB recognised a total impairment charge of Rs 32.4 Bn during the first nine months of 2023, which compromised of impairments of loans and advances and foreign currency denominated government securities, compared to Rs 60.3 Bn recorded in 9M 2022.

Stage 3 ratio Stage 3 coverage ratio 50.74%

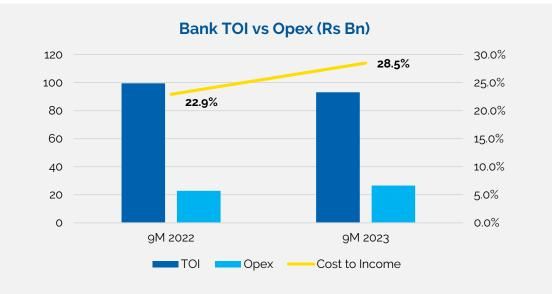
Among the best in the industry



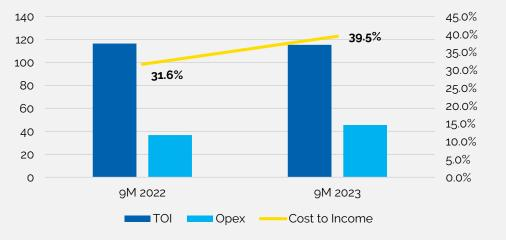
Operational Expenses



- Despite the increase in total operating expenses by 23.7%, the Bank and the Group maintained a cost to income ratio of 28.5% and 39.5% respectively.
- The Bank's operating expenses increased by 16.1% YoY to Rs 26.5
 Bn primarily driven by inflationary pressure.



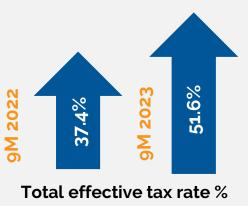


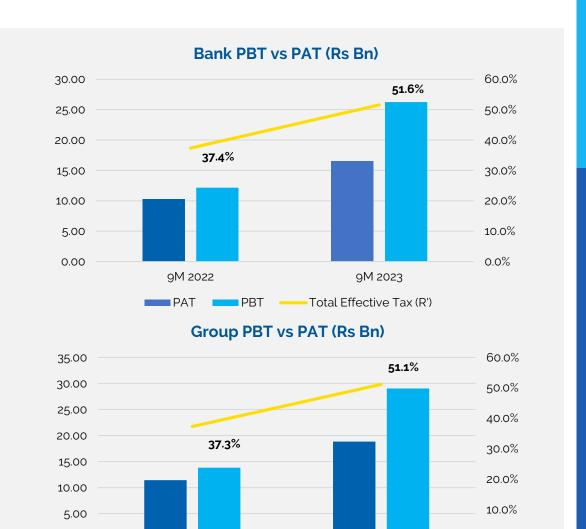


Taxation and Profitability



The Bank's total effective tax rate increased to 51.6% from 37.4% in the previous year, on account of the revision in the corporate tax rate from 24% to 30% and the introduction of the social security contribution levy established in October 2022.





0.00

9M 2022

0.0%

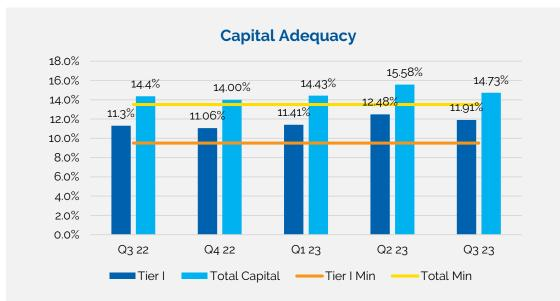
9M 2023

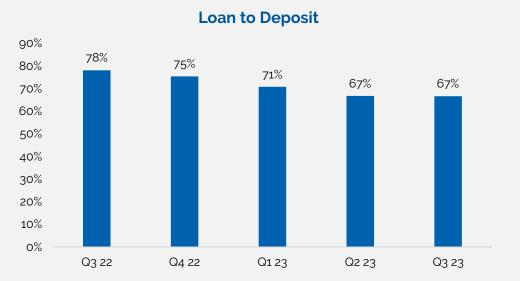
PBT — Total Effective Tax (R')

Soundness Indicators

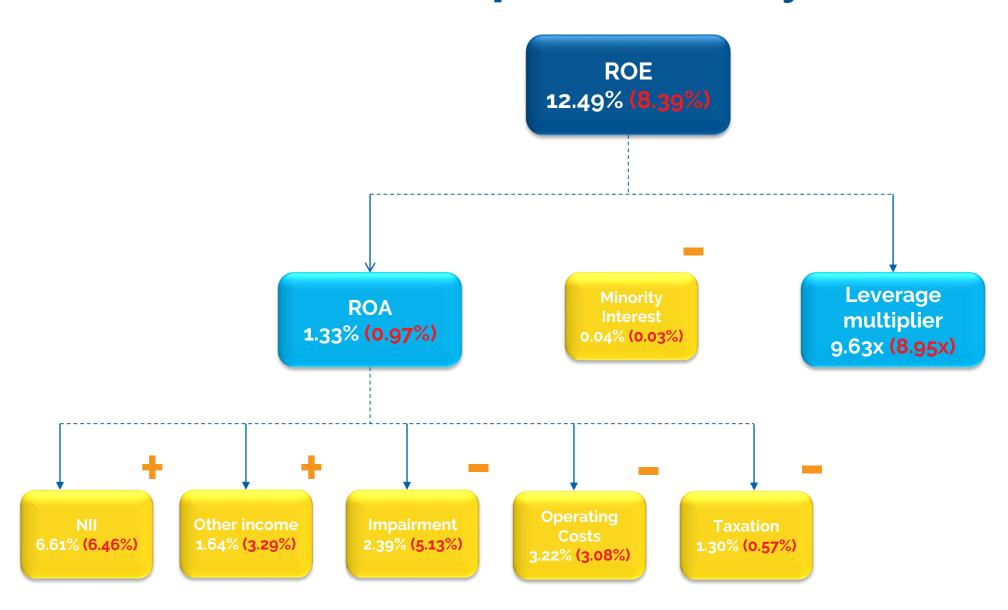
Ratio	HNB	Requirement
LCR (All)	509.01	100%
SLAR (DBU)	49.04	20%
SLAR (Consolidated)	48.02	20%

- Bank recorded Tier 1 and Total Capital Adequacy Ratios of 11.91% and 14.73% against the minimum statutory requirements of 9.5% and 13.5% respectively.
- There is provision to drawdown 250bps from the Capital Conservative Buffer.
- HNB's liquidity levels are strong and well above regulatory minimum requirements.





Group - DuPont Analysis



20232022

Awards and Recognition

- Awarded the esteemed title of "Sri Lanka's Best Corporate Citizen" for 2022 by the Ceylon Chamber of Commerce.
- "Best Retail Bank in Sri Lanka" for the 13th occasion by the Asian Banker.
- Declared the "Best SME Bank" by Asiamoney Magazine.
- Awarded the Best Service in Trade Finance (Asia Banks) and Market Leader in Trade Finance (Asia Banks) for 2023 by Asiamoney Magazine.
- Secured a Top 5 position on Business Today's Top 40 rankings for 2022.
- Ranked among Sri Lanka's Top 10 Most Admired companies in 2022 by the Chartered Institute of Management Accountants, in collaboration with the International Chamber of Commerce Sri Lanka.
- Awarded the Sri Lanka Technology Excellence Award for Robotics Banking at the Asian Technology Excellence Awards 2023 for integration of Robotic Process Automation (RPA) with the Custody Banking and Trustee Service.





THE CEYLLOS CHANGER OF COMMUNICE

PORATE N -FURING



Thank You

Hatton National Bank PLC